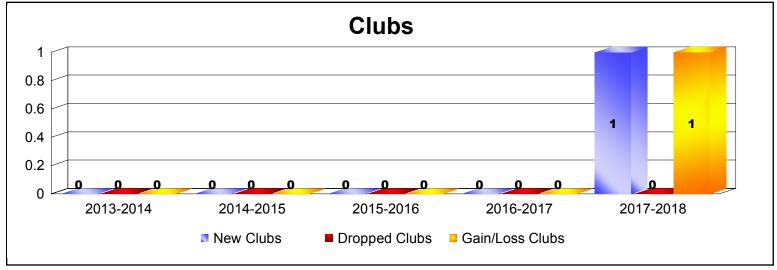
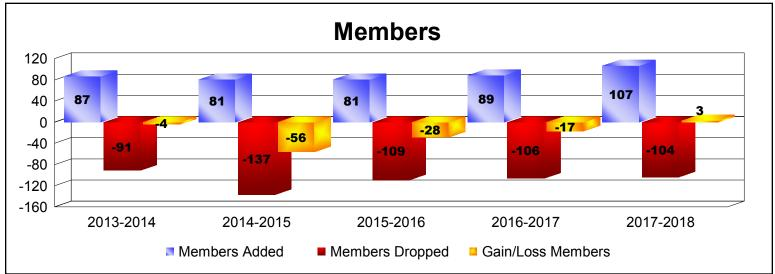
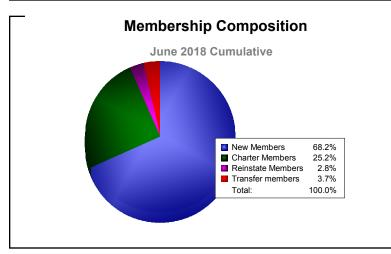
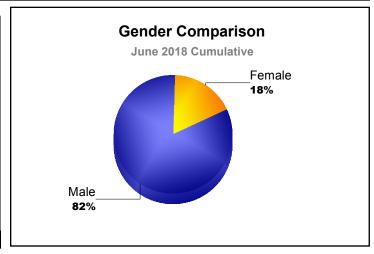
District 104C3 As of June 2018 Cumulative

Year	New Clubs	Dropped Clubs	Gain/ Loss Clubs	New Members	Charter Members	Reinstate Members	Transfer Members	Total Member Added	Total Members Dropped	Gain/ Loss Members
2013-2014	0	0	0	85	0	0	2	87	-91	-4
2014-2015	0	0	0	78	0	1	2	81	-137	-56
2015-2016	0	0	0	77	0	1	3	81	-109	-28
2016-2017	0	0	0	83	0	4	2	89	-106	-17
2017-2018	1	0	1	73	27	3	4	107	-104	3
Average	0	0	0	79	5	2	3	89	-109	-20









MBR0065 Page 1 of 1 8/27/2018 9:25:16AM